DUAL TF DBC Multi-Phase SST

35.7" x 20.2" x 21.8" (90.7cm x 51.3cm x 55.4cm)



- Servers and airpots sold separately

- Brews 16.3 to 18.9gal (61.7 to 71.5L) of perfect coffee per hour
- Coffee extraction controlled with pre-infusion and pulse brew, digital temperature control, and large sprayhead; coffee strength controlled with variable by-pass.
- Create coffee recipe cards with custom recipes, ad cards with messages that display on the brewer LCD, and dedicated funnels for special coffees with the BrewWISE Recipe Writer using your PC (Windows® compatible).
- Easy pulse interface allows automatic programming of pulse routine
- Preventive maintenance kit: 39641.0000
- SplashGard® funnel and optional funnel locks help improve safety
- Stores individual coffee recipes so operator can easily brew many varieties
- ThermoFresh® servers are vacuum insulated to keep coffee hot for hours.
- Energy saver mode reduces tank temperature during idle periods
- Operate any combination of BrewWISE equipment error-free with wireless brewer-grinder interface through Smart Funnel with SplashGard®

Agency:

Faucet: Lower

EHE CE

Additional Features

BrewWISE

Specifications

Product #: 34600.0020

Water Access: Plumbed

Interface: Wireless Finish: Stainless

Funnel: Smart Funnel

Electrical & Capacity

Volts	Amps	Watts	Cord Attached	Plug Type	8oz cups/hr 236ml cups/hr	Input H ² O Temp.	Phase	# Wires plus Ground	Hertz
4003N	16.0	11125	No	-	-	60°F (15.5°C)	3	3N	50-60

Plumbing Requirements

PSI		kPa	Fitting Supplied	Water Flow Required (GPM)				
ĺ	20-90	138-621	1/4" Male Flare Fitting	-				

CAD Drawings

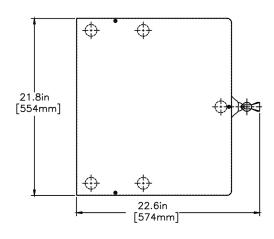
2D	Revit	KLC
•		

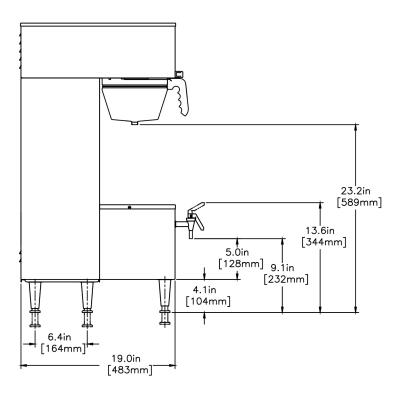
Created on:

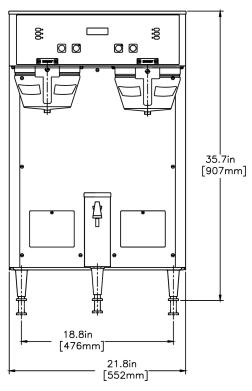
05/10/2017



BUNN® reserves the right to change specifications and product design without notice. Such revisions do not entitle the buyer to corresponding changes, improvements, additions or replacements for previously purchased equipment. For most current specifications and other info visit bunn.com.







	I	Unit		Shipping					
	Width	Height	Depth	Width	Height	Depth	Weight	Volume	
English	21.8 in.	35.7 in.	20.2 in.	-	-	-	97.650 lbs	13.180 ft³	
Metric	55.4 cm	90.7 cm	51.3 cm	-	-	-	44.294 kgs	0.373 m³	



Related Products & Accessories: DUAL TF DBC Multi-Phase SST(34600.0020)



FILTERS,GOURMET 504 252/2 36/CL

Product #: 20138.0000



BREWWISE RECIPE WRITER

Product #: 34444.0001



CARD ASSY,RECIPE TRANSFER(BRW)

Product #: 34447.0000



CARD ASSY, TRANSFER-AD (BRW)

Product #: 34448.0000



MHGA, CE IPX1 EURO 220-240V BLK 50HZ

Product #: 35600.0023







Serving & Holding Options: DUAL TF DBC Multi-Phase SST(34600.0020)



TF SERVER, DSG2 1G/3.8L

Product #:42700.0000



TF SERVER, DSG2 1G/3.8L BLK

Product #:42700.0001



TF SERVER, DSG2 1G

Product #:42700.0003



TF SERVER, DSG2 1G BLK CD

Product #:42700.0004



TF SERVER, DSG2 1.5G

Product #:42750.0000



TF SERVER, DSG2 1.5G

Product #:42750.0001



TF SERVER, DSG2 1.5G

Product #:42750.0003



TF SERVER, DSG2 1.5G BLK CD

Product #:42750.0010



TF SERVER, 1G/3.8L MECH

Product #:44000.0000



TF SERVER, 1G/3.8L MECH BLK

Product #:44000.0001



TF SERVER, 1.5G/5.7L MECH

Product #:44050.0000



TF SERVER, 1.5G/5.7L MECH BLK

Product #:44050.0001

